PRESENTATION UPDATE FY MARCH 2009



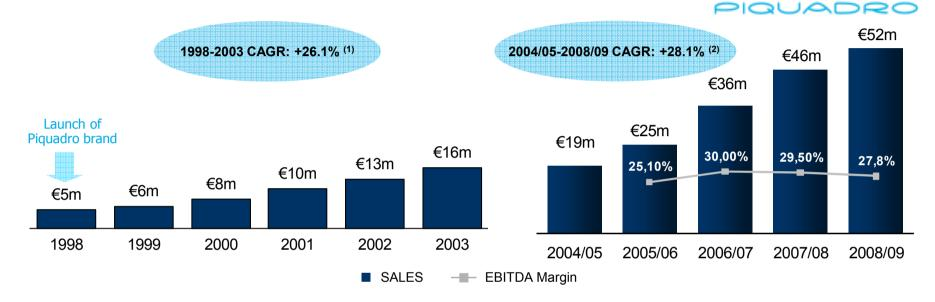


I M P O R T A N T I N F O R M A T I O N



- The information provided in this presentation is being furnished to you solely for your information on a confidential basis. Neither this document nor any copy thereof may be reproduced, redistributed or passed on, in whole or in part, to any other person. Neither this presentation nor any copy of it nor the information contained in it may be taken or transmitted into or distributed, directly or indirectly, in whole or in part, in the United States, Canada, Australia or Japan or distributed or otherwise made available to any resident hereof. The distribution of the content of this presentation in other jurisdictions may be restricted by law. Persons into whose possession the content of this presentation come should inform themselves about and observe any such restrictions. Any failure to comply with the restrictions set forth above may constitute a violation of applicable securities laws.
- This document has been prepared by Piquadro S.p.A. ("Piquadro" or "Company" and, together with its subsidiaries and affiliates, the "Piquadro Group") solely for use in this presentation to institutional investors. It may not be used for any other purpose. In particular, this document does not constitute or form part of any offer to sell or issue, or invitation to purchase or subscribe for, or any solicitation of any offer to purchase or subscribe for, any of Piquadro's securities, nor shall it or any part of it, nor the fact of its distribution form the basis of, or be relied on in connection with, any contract or investment decision.
- This presentation does not purport to be comprehensive. The information, views and opinions expressed in this presentation are provided as of the date of this presentation and remain subject to final verification and change without notice. The content of this presentation is only intended for: (A) in the European Economic Area, persons who are "qualified investors" within the meaning of Article 2(1)(E) of the Prospectus Directive (Directive 2003/71/EC) ("Qualified Investors"), (B) in the United Kingdom, (i) persons having professional experience in matters relating to investments falling within Article 19(5) of the Financial Services and Markets Act 2000 (Financial Promotion) Order 2005 (the "Order") and (ii) Qualified Investors falling within Article 49(2)(a) to (d) of the Order to whom it may otherwise lawfully be communicated (all such persons referred to in (i) and (ii) together being "Relevant Persons"), and (C) in Italy, individuals or entities falling within the definition of qualified investors provided for by Article 100(A) of Legislative Decree 58 of 24 February 1998 and Article 25 and 31, para. 2, of Consob Regulation no. 11522 of 1998 and subsequent amendments. Any person in the U.K., Italy or in any other member state of the European Economic Area who does not fall within the foregoing categories should not act or rely on, or make any use of, the content of this presentation. Any investment or investment activity in connection with the proposed institutional offering will only be available to, and any invitation, offer or agreement to subscribe, purchase or otherwise acquire shares in the proposed institutional offering will be engaged in only with, persons who fall within the foregoing categories.
- The Piquadro shares have not been and will not be registered under the applicable securities laws of any state or jurisdiction of Australia, Canada or Japan, and subject to certain exceptions, may not be offered or sold within Australia, Canada or Japan or to or for the benefit of any national, resident or citizen of Australia, Canada or Japan.
- The Piquadro shares have not been and will not be registered under the U.S. Securities Act of 1933 (the "Securities Act") and may not be offered or sold in the U.S. except pursuant to an exemption from, or transaction not subject to, the registration requirements of the Securities Act.
- The information in this presentation may include forward-looking statements and/or management estimations which are based on current expectations, beliefs and predictions about future events. These, if any, are subject to known and unknown risks, uncertainties and assumptions about the Piquadro Group and its investments, including, among other things, the development of its business, trends in its operating industry, and future capital expenditures and acquisitions. In light of these risks, uncertainties and assumptions, the events described in such forward-looking statements may not occur and any targets or projections may differ materially from actual results. None of Piquadro, its shareholders and affiliates, or any of their respective directors, officers, employees, advisers, agents or any other person undertakes to review or confirm any expectations or estimates or to publicly update or revise any such forward-looking statement.
- By attending the presentation you agree to be bound by the foregoing restrictions. No copy of this document will be left behind at the conclusion of this presentation.

A RAPID PATH TO SUCCESS



- Strong top line growth: approx. 26% CAGR over the 1998-2008/09 period
- Sustainable high profitability: EBITDA margin above 25% over the last four years; approx. 48% EBITDA CAGR over the 1998-2008/09 period ⁽³⁾; up 6.1% in 2008/09 vs 2007/08
- Approx. 53% cash conversion in 2007/08, and 70% in 2008/09 (4).

(1) Source: Company. Italian GAAP and unconsolidated data. Financial year ending 31 December


(2) Consolidated data. IFRS for 2004/05 (pro-forma), 2005/06 (12 months pro-forma) 2006/07. 2007/08 and 2008/09 Financial year ending 31 March

(3) Source: Company

⁽⁴⁾ Source: Company. Defined as (EBITDA – Capex (including leasing) - Changes in Working Capital)/EBITDA

UNIQUE AND DISTINCTIVE BRAND IDENTITY






- Distinctive brand for "moving" people in leather goods industry
- Aspirational brand: high quality, technological mood, innovation, design and ergonomic performance
- Premium/performance positioning

DISTINCTIVE AND EFFECTIVE MARKETING & COMMUNICATION

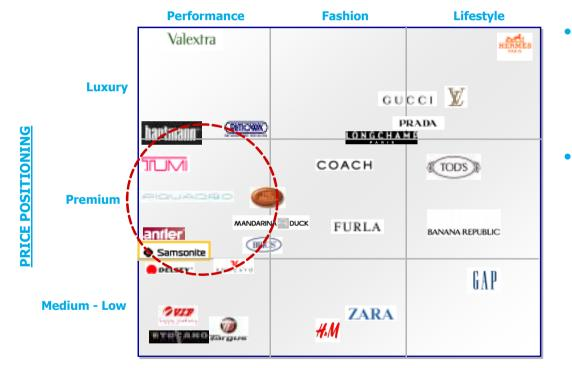




- Communication centralized at Group level and focused on Piquadro's philosophy and strengths (innovation, technological mood, high quality, design and ergonomic performance)
- Mainly through innovative advertising on magazines, newspapers and web sites. Great attention to advertising through Internet. Focus on company web site (www.piquadro.com)
- New developed e-commerce platform to expand sales and exploit internal logistics
- Corporate and product PR activity. External PR agencies in Italy, Spain, Germany, France and Far East centrally co-ordinated
- Significant advertising investment: €3.2mln in 2008/09 (approx. 6% of net sales).
- Expansion in R&D and Marketing :
 - New skilled and senior people in design area and R&D
 - New skilled people in PR and PM

P R E M I U M / P E R F O R M A N C E P O S I T I O N I N G





VALUE PROPOSITION

- Clear distinction from competitors at comparable price level through commitment to innovation, design, high quality and ergonomic performance
- Customer "community" recognized in brand values



WIDE, COMPLEMENTARY MONO-BRAND PRODUCT MIX

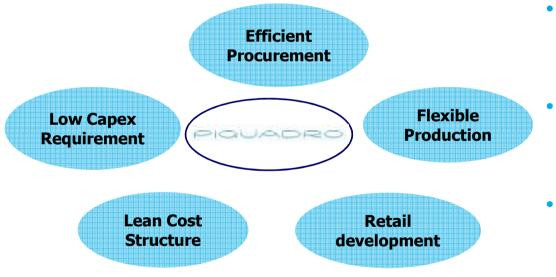




- Complementary and extensive product offering, including professional bags, travel items, women's bags, small leather goods and other accessories
- Product strategy: Basic Collections and Seasonal Collections
 - Basic Collections (80% of turnover): long life-cycle (3/4 years)
 - Seasonal Collections (20% of turnover): short life-cycle (2/3 months), more fashionable
- 100% under the Piquadro brand

FLEXIBLE AND EFFICIENT BUSINESS MODEL





- Internal product development and centralized procurement system.
- Partly-outsourced production (70%) guaranteed by select, controlled third-party manufacturers (China, Taiwan, Hong Kong).
- 30% in-house production through Chinese joint venture Unibest (approx. 11,000 sq.m. facility). 408 employees as at March 2009.
- New outsourced logistic platform in Hong Kong to operate distribution in Far East and Middle East customers already implemented.
- Opening franchising and DOS soon profitable.

INTERNATIONAL MULTI-CHANNEL DISTRIBUTION NETWORK



International Presence









PIQUADRO

- Presence in approx. 50 countries with strategic mix of *DOS* and Wholesale channel (282 Piquadro stations and 32 shop-in-shops in leading department stores and multi-brand stores)
- Growing mono-brand network of 64 stores (31 DOS, 32 franchised stores as at May 2009) in the most important cities worldwide. Design aspects conceptualized by Piquadro in accordance with brand identity.
- Other approx. 1,600 multi-brand clients worldwide
- On-line sales through company web site (*a new* one)
- Expansion of presence in international markets

Frankfurt

Hong Kong, ifc mall

Milan

INTERNATIONAL MULTI-CHANNEL DISTRIBUTION NETWORK

DIRECTLY OPERATED STORES



Opened as at May 2009

- 1) Milano Via Della Spiga 33
- 2) Milano Linate Airport
- 3) Roma Galleria Colonna 38
- 4) Milano Malpensa Airport
- 5) Barcellona, Spain Paseo de Gracia 11
- 6) Bologna P.zza Maggiore 4/B
- 7) Barberino outlet MC. HarturGlen (outlet store)
- 8) Francoforte , Germania Goethestr.32
- 9) Hong Kong City, IFC Central
- 10) Fidenza Fidenza Village, unit 25 (outlet store)
- 11) Roma shopping mall Cinecittà 2
- 12) Roma Shopping mall Nuova Commerciale di "Porta Roma
- 13) Kowloon-Harbour City, Gateway Arcade Tsimshatsui
- 14) Macao, The Venetian Macao-Resort-Hotel Casino
- 15) Novara Outlet Vicolungo
- 16) Abu Dhabi Khalidiyah Mall
- 17) Hong Kong The Peninsula Hotel
- 18) Roma, Shopping mallEuroma 2
- 19) Arezzo, Outlet Valdichiana
- 20) Noventa di Piave, Outlet
- 21) Busnago,(MI) Shopping Mall "Il globo"
- 22) Dubai Burjuman Shopping Mall
- 23) Roma Fiumicino Airport
- 24) Milano Via Dante
- 25) Monaco Ingolstadt Outlet
- 26) Barcellona Outlet
- 27) Bologna Airport
- 28) Taiwan Taipei Eslite Dun Nan
- 29) Hong Kong Time Square
- 30) China Shangai Golden Eagle
- 31) China Beijng JingBao Place

Next opening

- Hong Kong Seibu Pacific Place Sept. 2009
- Taiwan Taipei Eslite Xin Hi September 2009
- China Shenzhen Mix City November 2009
- Italy Marcianise Outlet November 2009

MILAN, VIA SPIGA 33



INTERNATIONAL MULTI-CHANNEL DISTRIBUTION NETWORK

FRANCHISING SHOPS

PIQUADRO

Opened as at May 2009

- 1) Roma Via Frattina 125
- 2) Cagliari Via Alghero
- 3) Mosca, Russia ul. Leningradskaya 1
- 4) Padova Via Dante 19
- 5) Sofia, Bulgaria A. Stamboliiski Blvd
- 6) Salisburgo, Austria Linzergasse 35
- 7) Genova Via XX Settembre 113/R
- 8) Mosca European TC, Kievskiy railway square, bl.2
- 9) Catania "I Portali" Via Catira Santa Lucia, San Giovanni la Punta
- 10) Belgrado Delta City, Jurija Gagarina 16
- 11) Mosca "Smolenskiy Passage" 3, Smolenskaya Squire
- 12) Forlì C.so della Repubblica, 179
- 13) Cosenza Via Isonzo, 21-21/a-23
- 14) Valmontone Fashion District unità 64, Loc. Pascolaro (Rm)
- 15) Messina, via dei Mille, isolato 145 n. 151-153
- 16) Lucca, via Beccheria, n. 12
- 17) Pescara, via Trento, n. 10
- **18) Ekaterinburg**, 8 March street
- 19) Roma, Via Salaria
- 20) Palermo, Via Sciuti
- 21) Palermo, Via Libertà
- 22) Catania, Viale Ionio
- 23) Salerno C.so Vittorio Emanuele
- 24) Torino P.zza Carlo Felice
- 25) Jedda Arabia Saudita Red Sea Mall
- 26) Mosca (Russia) TC Atrium

- 27) Mosca (Russia) TC Metropolis
- 28) Belgrado USCE Center Boulevard Mihajla
- 29) Roma, Viale Europa n.1
- 30) Treviso, Viale Martiri della Libertà n.66
- 31) Roma, Viale Marconi
- 32) Barcellona, Airport



BARCELLONA AIRPORT

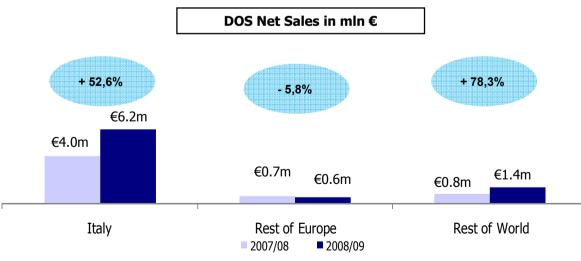
INTERNATIONAL EXPANSION WHOLESALE and DOS



• Italian market driven also by franchising openings up 159%

PIQUADE

- Growth in Europe Sales (+3,4%) sustained by France and Netherlands markets
- DOS now represents 16% of Total Sales (it was 12% in 2007/08)



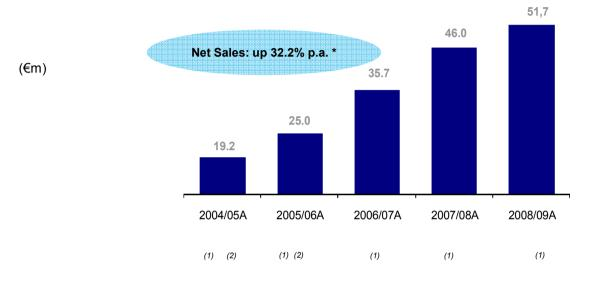
SUMMARY INCOME STATEMENT



	IAS-IFRS FY Ending March 31 st ,		
(€m)			
	2007 A	2008 A	2009 A
Net sales	35.7	45.9	51.7
% growth	51.6%	+28.6%	+12,4%
Other revenues	0.9	0.7	0.9
Material costs	(7.8)	(7.9)	(9.8)
Service costs	(14.0)	(19.2)	(20.6)
Personnel costs	(3.7)	(5.5)	(7.0)
Other operating expenses	(0.4)	(0.4)	(0.9)
EBITDA	10.7	13.6	14.4
Margin (% of net sales)	30.0%	29.5%	27.8%
Depreciation	(1.1)	(1.4)	(1.8)
EBIT	9.6	12.2	12.5
Margin (% of net sales)	26.9%	26.5%	24.2%
Net interest Income (expense)	(0.7)	(1.3)	(0.8)
Profit before tax	8.9	10.9	11.7
Margin (% of net sales)	24.9%	23.7%	22.8%
Taxes	(3.6)	(4.4)	(4.2)
Net income (loss) before minorities	5.3	6.5	7.5
Margin (% of net sales)	14.9%	14.1%	14.5%
Minority Interests	(0.0)	(0.0)	(0.0)
Net Income (loss) attributable to the Group	5.3	6.4	7.5
Margin (% of net sales)	14.9%	14%	14%

STRONG TOP LINE GROWTH

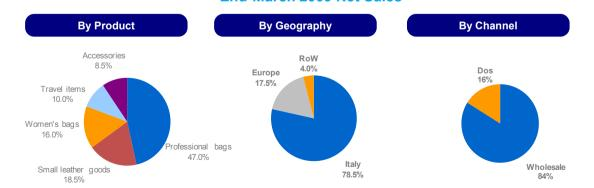




PIQUADRO

- Net sales growth of 28% p.a. over the 2004/05-2008/09 period, mainly driven by
 - Continuously improved
 product mix
 - Increase of average prices (up 3.0%⁽³⁾) and volumes (up 8.0%) in FY 2008/09.
 - Rationalization of distribution network
 - Franchising revenues growth by 155% (30 stores as at the end of FY 2008/09 from 14 as at the end of FY 2007/08).

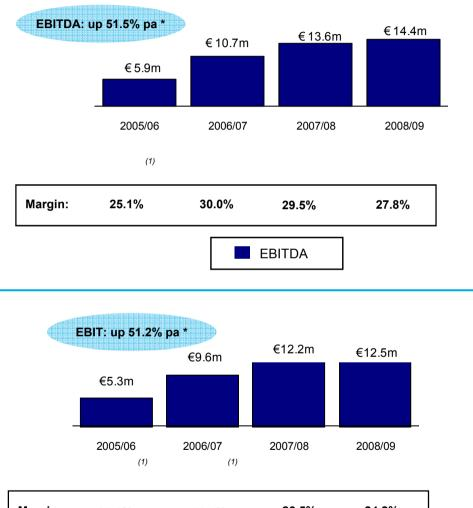


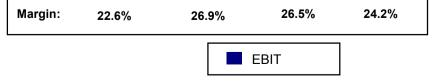


* 2004/05 – 2007/08 CAGR

- (1) Financial year ending 31 March. 2004/05 pro-forma
- (2) 12 months pro-forma
- (3) Delta price including the delta mix

SUSTAINABLE HIGH PROFITABILITY





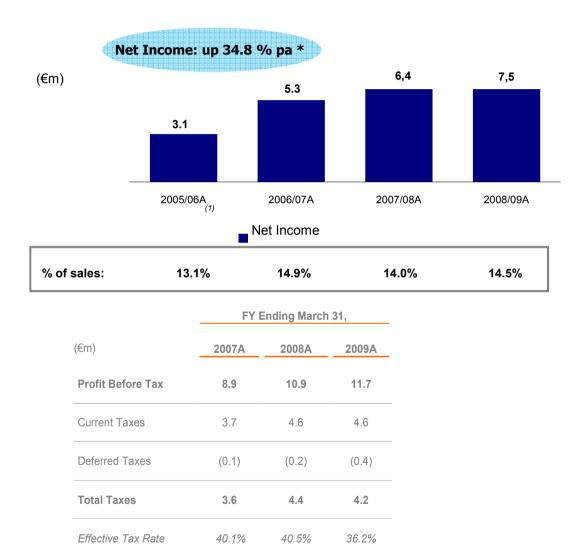
PIQUADRO

- EBITDA growth (up 6% in 2008/09 vs 2007/08; EBITDA margin down 170 bps), driven by
 - Significant top-line growth
 - Maintaining gross marginality
 - Strict control of overheads
- EBIT growth (2.7% in 2008/09 vs 2007/08; EBIT margin down 230 bps) helped by flexible and efficient business model requiring limited investment

* 2005/06 - 2007/08 CAGR

(1) Financial year ending 31st March for 2005/06 (11 months) and 2006/07 (12 months)

GROUP NET INCOME AND INCOME TAXES



PIQUADRO

- Significantly improving bottom line.
- Net income impacted positively by Piquadro's operating efficiency.
- Low impact of interest expenses driven also by positive delta exchange rate.
- Effective tax rate approx. 36% benefited since 2008/2009 FY by new corporate tax law.

* 2005/06 - 2008/09 CAGR

(1) 11 months as the Company was set-up on 2 May 2005 through a spin-off by Piqubo S.p.A. (previously Piquadro S.p.A.)

SUMMARY BALANCE SHEET

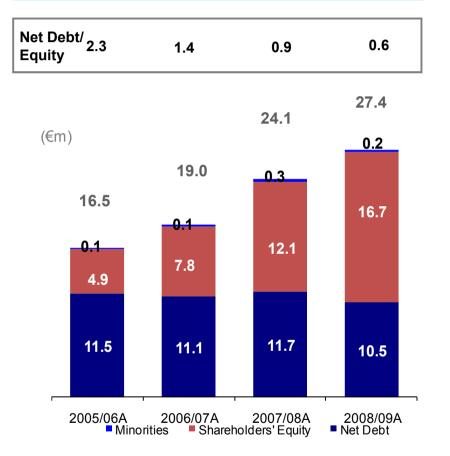


		IAS-IFRS	
(€m)			
-	2007A	2008A	2009A
Net Working Capital	8.0	12.8	14.5
Net Tangible Assets	10.3	10.2	11.5
Net Intangible Assets	1.0	1.2	1.2
Net Financial Assets	0.6	0.9	1.3
Severance Staff, Provisions & Others	(0.9)	(1.0)	(1.2)
Net Capital Employed	19.1	24.1	27.4
Group Shareholders' Equity	7.8	12.1	16.7
Minorities	0.1	0.2	0.2
Shareholders' Equity & Minorities	8.0	12.4	16.9
Net Debt	11.1	11.7	10.5
Net Financial Debt and Shareholders' Equity	19.1	24.1	27.4

LEAN CAPITAL STRUCTURE

PIQUADRO

Total Capitalization



(€m)				
	2006A	2007A	2008A	2009A
Short-term Net Debt	1.8	2.1	1.6	2.8
Long-term Net Debt	13.3	13.1	12.4	14.5
Cash & Cash Equivalents	(3.7)	(4.1)	(2.3)	(6.8)
Net Debt	11.5	11.1	11.7	10.5

		IAS-IFRS			
(€m)	As of March 31 St				
	2006A	2007A	2008A	2009A	
Net Debt/EBITDA (1)	1.9	1.0	0.9	0.7	
Net Debt/Net Capitalization (2)	69.6%	58.3%	48.7%	38,3%	

(1) 11 months for 2005/06 EBITDA

(2) Defined as Shareholders' Equity + Net Debt + Minorities

SUMMARY CASH FLOW STATEMENT

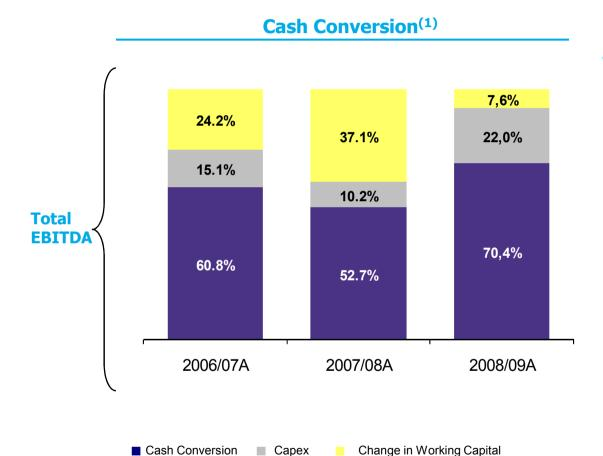


	IAS-IFRS FY Ending March 31 st ,		
(€m)			
	2007A	2008A	2009A
РВТ	8.9	10.9	11.8
Depreciation & Amortisation	1.1	1.4	1.9
Provisions & Impairments	0.2	0.1	0.5
Taxes	(3.5)	(5.4)	(5.2)
Net Interest	(0.0)	0.3	(0.1)
Change in net working capital	(2.6)	(3.9)	(0.8)
Operating Cash Flow	4.2	3.4	8.1
Capital expenditure for intangible assets	(0.2)	(0.5)	(0.7)
Capital expenditure for tangible assets	(0.5)	(0.6)	(2.3)
(Increase) / decrease in investments in other fixed assets	-	(0.0)	(0.0)
Cash Flows from Investing Activities	(0.7)	(1.2)	(3.0)
Free Cash Flow	3.5	2.3	5.1
Change in short/medium/long term debt	0.3	(0.6)	4.4
Change in long term receivables	(0.0)	-	-
Leasing	(0.9)	(1.5)	(1.6)
Change in reserves	-	-	-
Dividends	(2.4)	(2.0)	(3.1)
Change in financial instruments	(0.0)	0.1	0.1
Cash Flows from Financing Activities	(3.1)	(4.0)	(0.4)
Cash and cash equivalents at the beginning of the year	3.7	4.1	2.2
Cash Flow of the Period	0.4	(1.8)	4.7
Cash and cash equivalents at the end of the year	4.1	2.2	6.9

CASH GENERATIVE BUSINESS MODEL



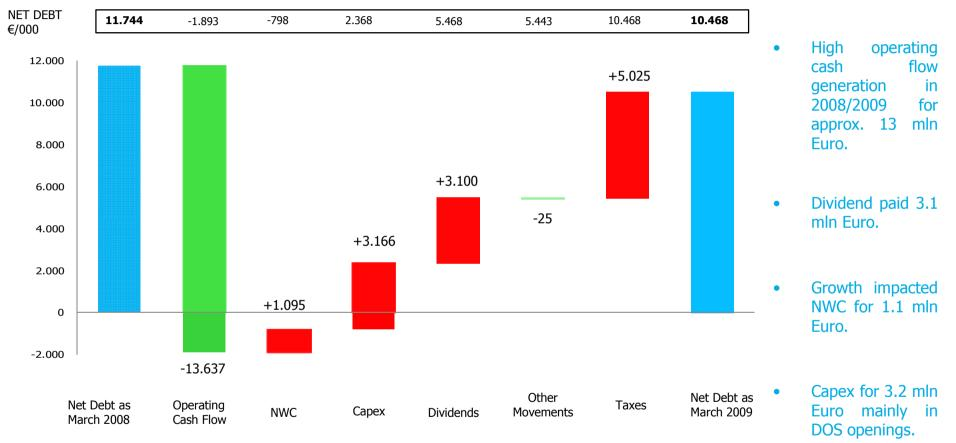
PIQUADRO



• The Company has high conversion of EBITDA into operating cash flow :

- Limited Capex requirement
- Efficient working capital management

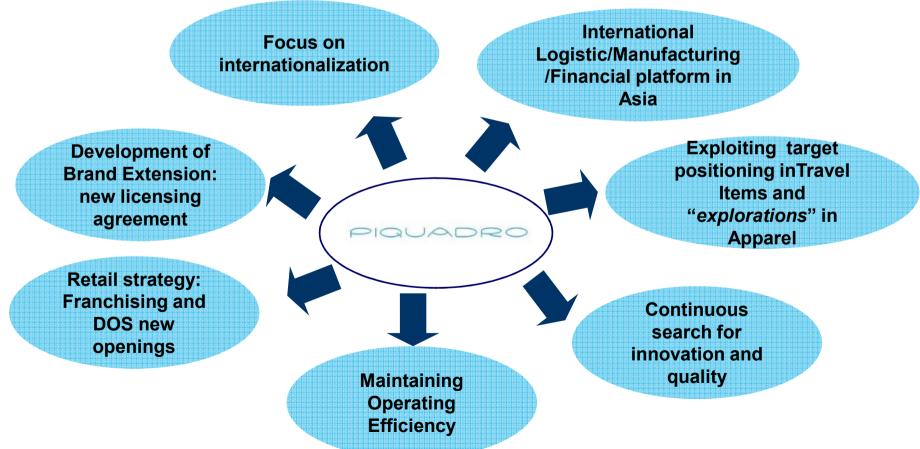
CASH GENERATIVE BUSINESS MODEL





THE PATH AHEAD

Focus on aspirational content and brand awareness: profitability and cash generation



FOCUS ON INTERNATIONALIZATION





- New franchised stores in Italy and Europe
- Expansion of presence in international markets adapting collection to local customers
- Focus on "high potential markets" (mainly Far East) but very careful in investing money



CHINA - BEIJING JIMBAO PLACE



CHINA – SHANGAI GOLDEN EAGLE

DEVELOPMENT OF BRAND EXTENSION





Mobile phone



Helmets



Voyager golf bag



Cufflinks



Gloves

- Leveraging on existing distribution network
- Brand extension (from helmets to gloves from golf-staff-bags to mobile phone and etc..) to increase brand awareness and find some rooms of expansion in lifestyle.



APPAREL PROJECT: EXPLORATION



PIQUADRO

Introducing some "contamination" of Piquadro values with more marketable apparel values

Exploration in new business areas which could drive new growth to core business

Limited Investment by applying the same Piquadro business model (Far East manufacturing)

> Marketing campaign driving Piquadro Brand Awareness as Lifestyle Brand

CONTINUOUSLY TRANSLATING AND CREATING, SUSTAINABLE CASH GENERATION



PIQUADRO

Top line growth/stability in relation to the market conditions

Maintaining high profitability more than average Industry

Efficient working capital management

Low capital intensive business model

HIGH CASH FLOW GENERATION