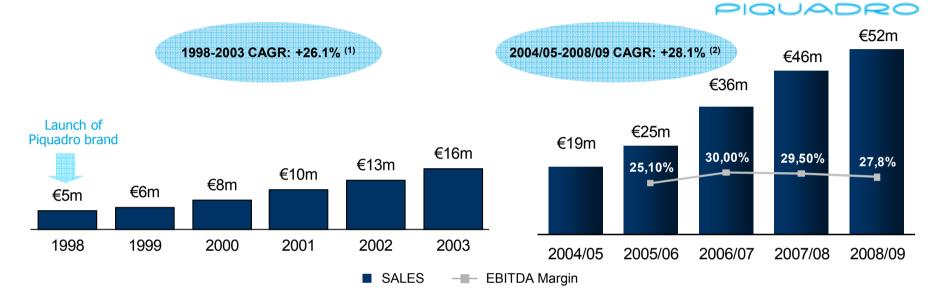


### I M P O R T A N T I N F O R M A T I O N



- The information provided in this presentation is being furnished to you solely for your information on a confidential basis. Neither this document nor any copy thereof may be reproduced, redistributed or passed on, in whole or in part, to any other person. Neither this presentation nor any copy of it nor the information contained in it may be taken or transmitted into or distributed, directly or indirectly, in whole or in part, in the United States, Canada, Australia or Japan or distributed or otherwise made available to any resident hereof. The distribution of the content of this presentation in other jurisdictions may be restricted by law. Persons into whose possession the content of this presentation come should inform themselves about and observe any such restrictions. Any failure to comply with the restrictions set forth above may constitute a violation of applicable securities laws.
- This document has been prepared by Piquadro S.p.A. ("Piquadro" or "Company" and, together with its subsidiaries and affiliates, the "Piquadro Group") solely for use in this presentation to institutional investors. It may not be used for any other purpose. In particular, this document does not constitute or form part of any offer to sell or issue, or invitation to purchase or subscribe for, or any solicitation of any offer to purchase or subscribe for, any of Piquadro's securities, nor shall it or any part of it, nor the fact of its distribution form the basis of, or be relied on in connection with, any contract or investment decision.
- This presentation does not purport to be comprehensive. The information, views and opinions expressed in this presentation are provided as of the date of this presentation and remain subject to final verification and change without notice. The content of this presentation is only intended for: (A) in the European Economic Area, persons who are "qualified investors" within the meaning of Article 2(1)(E) of the Prospectus Directive (Directive 2003/71/EC) ("Qualified Investors"), (B) in the United Kingdom, (i) persons having professional experience in matters relating to investments falling within Article 19(5) of the Financial Services and Markets Act 2000 (Financial Promotion) Order 2005 (the "Order") and (ii) Qualified Investors falling within Article 49(2)(a) to (d) of the Order to whom it may otherwise lawfully be communicated (all such persons referred to in (i) and (ii) together being "Relevant Persons"), and (C) in Italy, individuals or entities falling within the definition of qualified investors provided for by Article 100(A) of Legislative Decree 58 of 24 February 1998 and Article 25 and 31, para. 2, of Consob Regulation no. 11522 of 1998 and subsequent amendments. Any person in the U.K., Italy or in any other member state of the European Economic Area who does not fall within the foregoing categories should not act or rely on, or make any use of, the content of this presentation. Any investment or investment activity in connection with the proposed institutional offering will only be available to, and any invitation, offer or agreement to subscribe, purchase or otherwise acquire shares in the proposed institutional offering will be engaged in only with, persons who fall within the foregoing categories.
- The Piquadro shares have not been and will not be registered under the applicable securities laws of any state or jurisdiction of Australia, Canada or Japan, and subject to certain exceptions, may not be offered or sold within Australia, Canada or Japan or to or for the benefit of any national, resident or citizen of Australia, Canada or Japan.
- The Piquadro shares have not been and will not be registered under the U.S. Securities Act of 1933 (the "Securities Act") and may not be offered or sold in the U.S. except pursuant to an exemption from, or transaction not subject to, the registration requirements of the Securities Act.
- The information in this presentation may include forward-looking statements and/or management estimations which are based on current expectations, beliefs and predictions about future events. These, if any, are subject to known and unknown risks, uncertainties and assumptions about the Piquadro Group and its investments, including, among other things, the development of its business, trends in its operating industry, and future capital expenditures and acquisitions. In light of these risks, uncertainties and assumptions, the events described in such forward-looking statements may not occur and any targets or projections may differ materially from actual results. None of Piquadro, its shareholders and affiliates, or any of their respective directors, officers, employees, advisers, agents or any other person undertakes to review or confirm any expectations or estimates or to publicly update or revise any such forward-looking statement.
- By attending the presentation you agree to be bound by the foregoing restrictions. No copy of this document will be left behind at the conclusion of this presentation.

### A RAPID PATH TO SUCCESS



- Strong top line growth: approx. 26% CAGR over the 1998-2008/09 period
- Sustainable high profitability: EBITDA margin above 25% over the last four years; approx. 48% EBITDA CAGR over the 1998-2008/09 period <sup>(3)</sup>; up 6.1% in 2008/09 vs 2007/08
- Approx. 53% cash conversion in 2007/08, 64% in 2008/09 <sup>(4)</sup> and more than 80% as of December 31, 2009 on a 12 months rolling basis.

<sup>(1)</sup> Source: Company. Italian GAAP and unconsolidated data. Financial year ending 31 December


<sup>(2)</sup> Consolidated data. IFRS for 2004/05 (pro-forma), 2005/06 (12 months pro-forma) 2006/07. 2007/08 and 2008/09 Financial year ending 31 March

<sup>(3)</sup> Source: Company

<sup>(4)</sup> Source: Company. Defined as (EBITDA – Capex (including leasing) - Changes in Working Capital)/EBITDA

# UNIQUE AND DISTINCTIVE BRAND IDENTITY



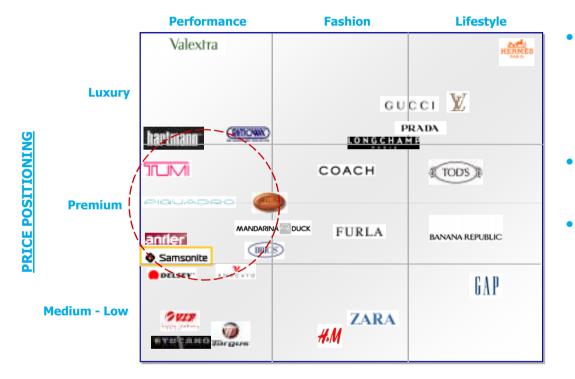


- Distinctive brand for "moving" people in leather goods industry
- Aspirational brand: high quality, technological mood, innovation, design and ergonomic performance
- Premium/performance positioning

## P R E M I U M / P E R F O R M A N C E P O S I T I O N I N G



#### VALUE PROPOSITION



- Clear distinction from competitors at comparable price level through commitment to innovation, design, high quality and ergonomic performance.
- A different approach: Value for me.
- Customer "community" recognized in brand values.





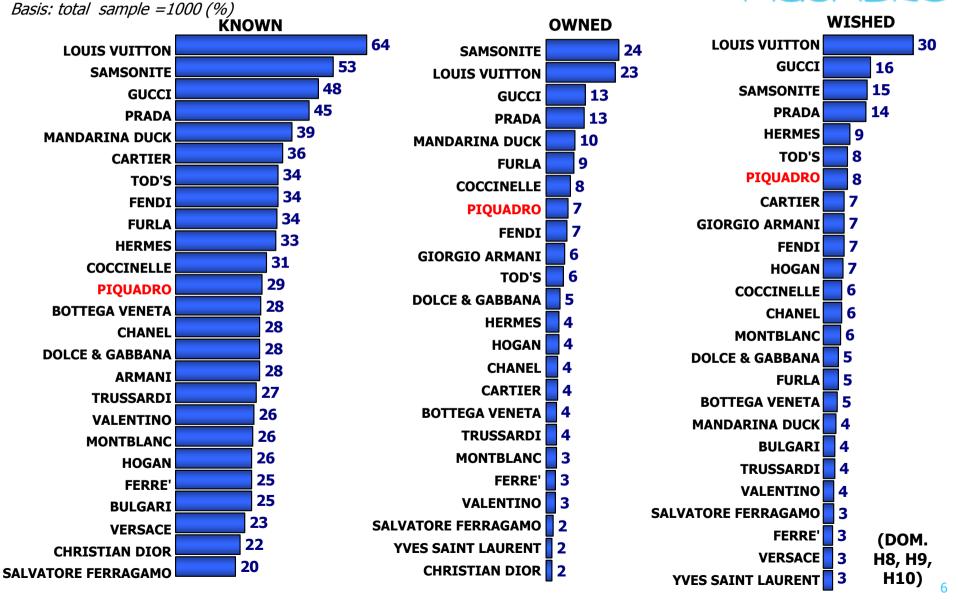


PIQU

PO

# BRAND AWARENESS (Elite research 2009 – Eurisko- GFK Group)

### BAGS' BRANDS KNOWN, OWNED AND WISHED (Italian market )



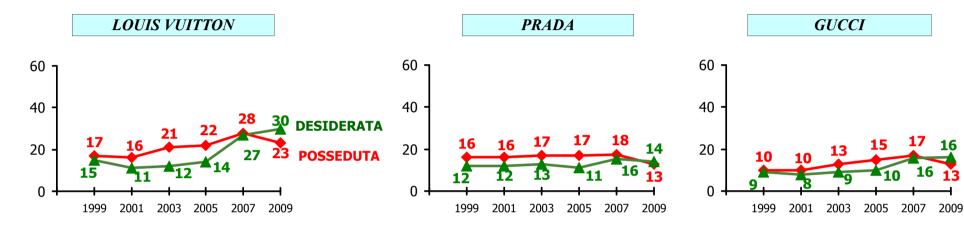
### BRAND AWARENESS (Elite research 2009 – Eurisko- GFK Group)

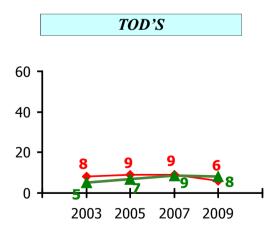


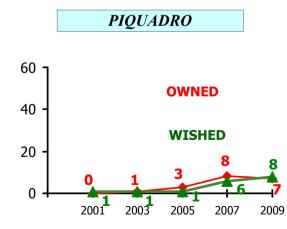
# BAGS', BRANDS TREND (Italian market)

PIQUADRO

Basis: total sample =1000 (%)

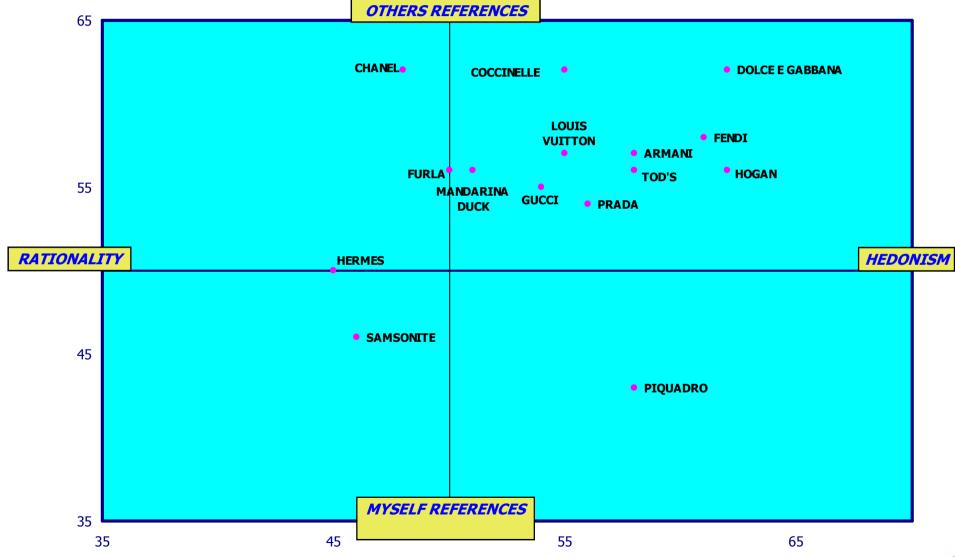






### BRAND AWARENESS (Elite research 2009 – Eurisko- GFK Group)

### BAGS' ,BRANDS TOP 15 (Italian market) Basis: total sample =1000 (%)



### WIDE, COMPLEMENTARY MONO-BRAND PRODUCT MIX

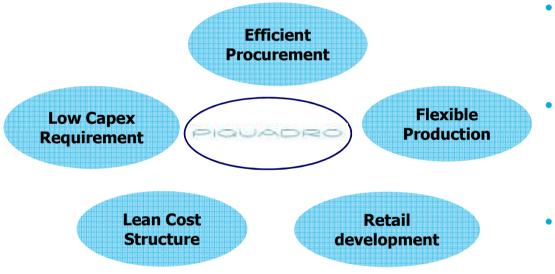




- Complementary and extensive product offering, including professional bags, travel items, women's bags, small leather goods and other accessories
- Product strategy: Basic Collections and Seasonal Collections
  - Basic Collections (80%/75% of turnover): long life-cycle (3/4 years)
  - Seasonal Collections (20%/25% of turnover): short life-cycle (2/3 months), more fashionable
- Brand extension (from helmets to cufflinks and gloves from golf-staff-bags to watches and etc..) to increase brand awareness and find some rooms of expansion in lifestyle.
- 100% under the Piquadro brand

## FLEXIBLE AND EFFICIENT BUSINESS MODEL





- Internal product development and centralized procurement system.
- Partly-outsourced production (70%) guaranteed by select, controlled third-party manufacturers (China, Taiwan, Hong Kong).
- From 30% to 40% in-house production through Chinese joint venture Unibest (approx. 11,000 sq.m. facility). 341 employees as at December 31, 2009.
- New outsourced logistic platform in Hong Kong to operate distribution in Far East and Middle East customers already implemented.
- Opening franchising and DOS soon profitable.

# MANUFACTURING: THE FACTORY











• Partly-outsourced production (from 60% to 70%) guaranteed by select, controlled third-party manufacturers (Far East).





# TESTING & QUALITY CONTROL



Tumble Test



Mileage Test



 Adhesion of Coating Tensile Seam Breaking



- A unique Quality and Testing department in Europe Leather Industry.
- More than twenty control both on raw material (leather and metal accessories) and finished product.

- PIQUADRO
- Veslik Test on Leather



• Handle Jerk



### INTERNATIONAL MULTI-CHANNEL DISTRIBUTION NETWORK



### **International Presence**











#### Frankfurt

Hong Kong, Harbour City

Milan

- Presence in approx. 50 countries with strategic mix of *DOS* and Wholesale channel.
- Growing mono-brand network of 78 Stores (34 DOS, 44 franchised stores) in the most important cities worldwide. Design aspects conceptualized by Piquadro in accordance with brand identity.
- Other approx. 1,600 multi-brand clients worldwide
- On-line sales through company web site (*a new one*)
- Expansion of presence in international markets.

### INTERNATIONAL MULTI-CHANNEL DISTRIBUTION NETWORK

### As of February 11, 2010

DOS	Opening Year
1) Milano Via Della Spiga 33	2000
2) Milano Linate Airport	2002
3) Roma Galleria Colonna 38	2003
4 ) Milano Malpensa Airport	2004
5)Barcellona, Spain Paseo de Gracia 11	2004
6 ) Bologna P.zza Maggiore 4/B	2004
7) Barberino (Firenze), Outlet Store	2006
8) Francoforte, Germania Goethestr.32	2006
9 ) Fidenza, Outlet Store	2007
10 ) Roma Shopping mall Cinecittà	2007
11 ) Roma Shopping mall Porta di Roma	2007
12 Kowloon–Harbour City, Gateway Arcade	2007
13 ) Macao, The Venetian Macao-Resort-Hotel Casino	2007
14) Vicolungo (Novara), Outlet Store	2008
15 )Abu Dhabi Khalidiyah Mall	2008
16 ) Hong Kong - The Peninsula Hotel	2008
17 )Roma, Shopping mall Euroma 2	2008
18 ) Valdichiana (Arezzo), Outlet Store	2008
19 ) Noventa di Piave (Venezia), Outlet Store	2008
20 ) Dubai Burjuman Shopping Mall	2008
21 ) Roma Fiumicino Airport	2008
22 ) Milano Via Dante	2008
23 ) Monaco Ingolstadt Outlet Store	2008
24 ) Barcellona Outlet Store	2009
25 ) Bologna Airport	2009
<b>26 ) Taiwan Taipei</b> Eslite Dun Nan	2009
27 ) Hong Kong Time Square	2009
28 ) China Shangai Golden Eagle	2009
29 ) China Beijng JingBao Place	2009
<b>30 ) Taiwan Taipei</b> Eslite Xin Yi	2009
31 )Hong Kong New Town Plaza	2009
32 ) China Shenzhen Mix City	2009
33 ) Hong Kong I Square	2010
34 ) Hong Kong Pacific Place Seibu SIS	2010

FRANCHISING	Opening Year
1 )Roma Via Frattina 125	2002
2) Mosca, Russia MEGA Shopping Mall	2004
3 ) Padova Via Dante 19	2006
4 )Sofia, Bulgaria A. Stamboliiski Blvd	2006
5 ) Salisburgo, Austria Linzergasse 35	2006
6 ) Genova Via XX Settembre 113/R	2006
7 ) Mosca, Russia European TC, Kievskiy railway Sq.	2006
8 ) Catania "I Portali" Via Catira Santa Lucia	2007
9 )Belgrado Delta City, Jurija Gagarina 16	2007
10 ) Forlì C.so della Repubblica, 179	2007
11 ) Cosenza Via Isonzo, 21 - 21/a- 23	2007
12 ) Valmontone Fashion District, Loc. Pascolaro (Rm)	2007
13 ) Messina, via dei Mille	2008
14 ) Lucca, via Beccheria, n. 12	2008
15 ) Pescara, via Trento, n. 10	2008
16 ) Roma, Via Salaria	2008
17 ) Palermo, Via Sciuti	2008
18 ) Palermo, Via Libertà	2008
19 ) Cagliari Via Alghero	2008
20 ) Catania, Viale Ionio	2008
21 ) Salerno C.so Vittorio Emanuele	2008
22 ) Torino P.zza Carlo Felice	2008
23 ) Jedda Arabia Saudita Red Sea Mall	2009
24 ) Mosca, Russia TC Atrium	2009
25 ) Mosca, Russia TC Metropolis	2009
26 ) Mosca, Sokolniki	2009
27 ) Belgrado USCE Center Boulevard Mihajla	2009
28 ) Roma, Viale Europa n.1	2009
29 ) Treviso, Viale Martiri della Libertà n.66	2009
30 ) Roma, Viale Marconi	2009
31 ) Barcellona, Airport	2009
32 ) Modena Shopping Mall "Grande Emilia"	2009
33 ) Sarajevo (Bosnia) BBI Center	2009
34 ) Busnago (MI) Shopping Mall "Il Globo"	2009
35 ) Napoli, Via Carducci 32	2009
36 ) Bergamo, Via Sant'Alessandro 4/A	2009
37 ) Trieste, Via Mazzini 40	2009
38 ) Ravenna, Via Cavour 95	2009
39 ) Torino, Shopping Mall "Le Gru" Grugliasco	2009
40 ) Barcellona, Calle Rosselò	2009
41 ) Ningbo Zhejiang (Cina)	2009
42) Bari, via Sparano 23	2009
43) Brescia, c/o CC Freccia Rossa	2009
44 ) Mosca, Russia Flagship Store Petrovski Passage	2010

# SUMMARY INCOME STATEMENT



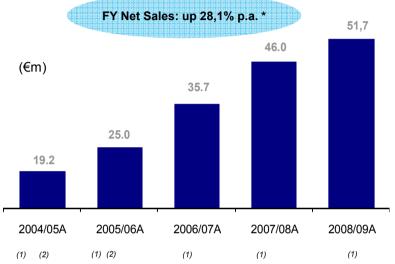
2010 A 36.9 +0,1% 0.5 (5.6) (16.2) (5.6) (0.3) 9.7 26.3% (1.5) 8.2 22.3% (0.5) 7.7 20.8% (2.8) 4.9 13.1% (0.0) 4.9 13.1%

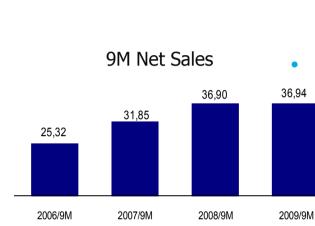
#### **IAS-IFRS**

(€m)	FY Ending March 31,			9 M (ending Dec 31)		
	2007 A	2008 A	2009 A		2009 A	2010 A
Net sales	35.7	45.9	51.7		36.9	36.9
% growth	51.6%	+28.6%	+12,4%		-	+0,1%
Other revenues	0,9	0,7	0,9		0.7	0.5
Material costs	(7.8)	(7.9)	(9.8)		(6.5)	(5.6)
Service costs	(14.0)	(19.2)	(20.6)		(15.3)	(16.2)
Personnel costs	(3.7)	(5.5)	(7.0)		(5.1)	(5.6)
Other operating expenses	(0.4)	(0.4)	(0.9)		(0.3)	(0.3)
EBITDA	10.7	13.6	14.4		10.4	9.7
Margin (% of net sales)	30.0%	29.5%	27.8%		28.3%	26.3%
Depreciation	(1.1)	(1.4)	(1.8)		(1.3)	(1.5)
EBIT	9.6	12.2	12.5		9.1	8.2
Margin (% of net sales)	26.9%	26.5%	24.2%		24.8%	22.3%
Net interest Income (expense)	(0.7)	(1.3)	(0.8)		(0.6)	(0.5)
Profit before tax	8.9	10.9	11.7		8.5	7.7
Margin (% of net sales)	24.9%	23.7%	22.8%		22.9%	20.8%
Taxes	(3.6)	(4.4)	(4.2)		(3.1)	(2.8)
Net income (loss) before minorities	5.3	6.5	7.5		5.4	4.9
Margin (% of net sales)	14.9%	14.1%	14.5%		14.6%	13.1%
Minority Interests	(0.0)	(0.0)	(0.0)		(0.0)	(0.0)
Net Income (loss) attributable to the Group	5.3	6.4	7.5		5.4	4.9
Margin (% of net sales)	14.9%	14,0%	14,0%		14.6%	13.1%

# STRONG TOP LINE GROWTH





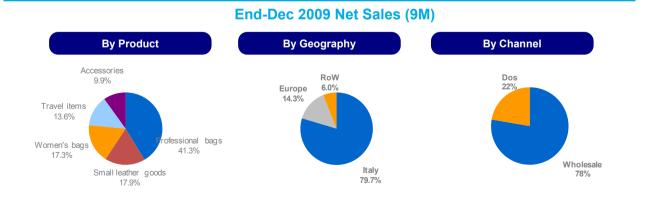


In 9M DOS + 39.8% (SSSG +2,2% at current exchange rate /+0.1% at constant exchange rate); Wholesale down 7.5% mainly impacted by Europe negative trend .

PIQUADRO

- Increase of average prices (up 3.0%) and volumes (up 0.2%) .
- Rationalization of distribution network
- Franchising revenues grew of more than 70%; now 10,35% of Net Sales.
- Wholesale Europe sales down mainly affected by negative performances in Russia, Germany and Spain with more than 20% decrease.

#### Net Sales

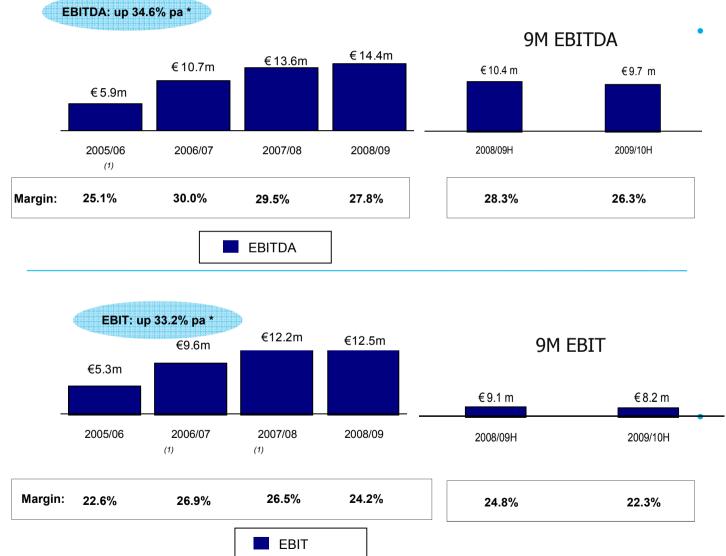


\* 2004/05 – 2008/09 CAGR

(1) Financial year ending 31 March. 2004/05 pro-forma

(2) 12 months pro-forma

# SUSTAINABLE HIGH PROFITABILITY



### PIQUADRO

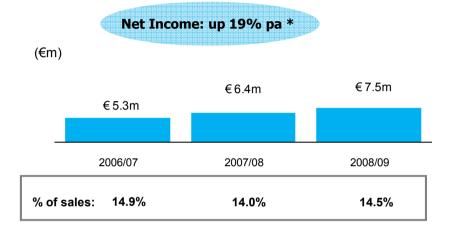
- 9M 09/10 EBITDA down 200 bps impacted by new start-up shop openings and slight negative operative leverage due to wholesale sales' decrease.
  - DOS performance down 260 *bps* due new shop openings and start up costs 8especially in Far East)
  - Wholesale performance down 66 *bps* due to operative deleverage.
  - Strict control of overheads.

9M 09/10 EBIT down 260 *bps* affected by 14% increase in depreciation.

\* 2005/06 - 2008/09 CAGR

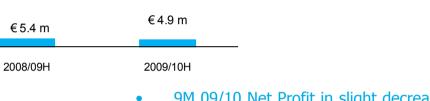
(1) Financial year ending 31<sup>st</sup> March for 2005/06 (11 months) and 2006/07 (12 months)

### GROUP NET INCOME AND INCOME TAXES



	FY Ending March 31,			
(€m)	2007A	2008A	2009A	
Profit Before Tax	8.9	10.9	11.7	
Current Taxes	3.7	4.6	4.6	
Deferred Taxes	(0.1)	(0.2)	(0.4)	
Total Taxes	3.6	4.4	4.2	
Effective Tax Rate	40.1%	40.5%	36.2%	

PIQUADRO



9M Net Profit

- 9M 09/10 Net Profit in slight decrease down 9,7%.
- Low impact of interest expenses notwithstanding negative delta exchange rate (150K euro negative vs. 20K euro previous year).
- No major changes in effective tax rate.

#### \* 2006/07 - 2008/09 CAGR

(1) 11 months as the Company was set-up on 2 May 2005 through a spin-off by Piqubo S.p.A. (previously Piquadro S.p.A.)

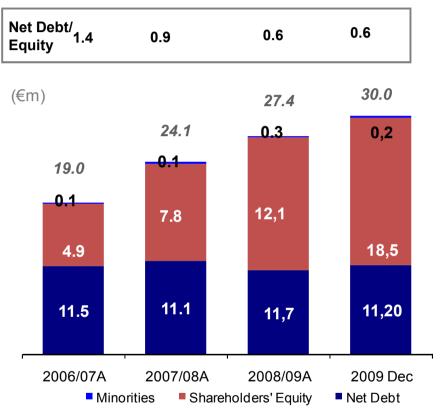
# SUMMARY BALANCE SHEET



			IAS-IFRS		
(€m)	As of March 31			9M (as of Dec. 31)	
	2007A	2008A	2009A	2009 A	2010 A
Net Working Capital	8.0	12.8	14.5	17.6	17.5
Net Tangible Assets	10.3	10.2	11.5	11.5	11.0
Net Intangible Assets	1.0	1.2	1.2	0.7	1.4
Net Financial Assets	0.6	0.9	1.3	1.5	1.0
Severance Staff, Provisions & Others	(0.9)	(1.0)	(1.2)	(1.4)	(1.1)
Net Capital Employed	19.1	24.1	27.4	29.9	29.8
Group Shareholders' Equity	7.8	12.1	16.7	18.5	14.6
Minorities	0.1	0.2	0.2	0.2	0.2
Shareholders' Equity & Minorities	8.0	12.4	16.9	18.7	14.8
Net Debt	11.1	11.7	10.5	11.2	15.0
Net Financial Debt and Shareholders' Equity	19.1	24.1	27.4	29.9	29.8

### LEAN CAPITAL STRUCTURE

### **Total Capitalization**



(€m)		IAS-I	FRS		
		As of March 31			
	2007A	2008A	2009A	2009A	
Short-term Net Debt	2.1	1.6	2.8	5.8	

12.4

(2.3)

11.7

(€m)	IAS-IFRS				
		As of March 31			
	2007A	2008A	2009A	2009A	
Net Debt/EBITDA (1)	1.0	0.9	0.7	0.8	
Net Debt/Net Capitalization (2)	58.3%	48.7%	38,3%	37,6%	

13.1

(4.1)

11.1

Net Debt/Ebitda as of Dec. 31, 2008 was 1,01. Net Debt/Capitalization as of Dec. 31, 2008 was 50,2%

Long-term Net Debt

Net Debt

Cash & Cash Equivalents



PIQUADRO

14.5

(6.8)

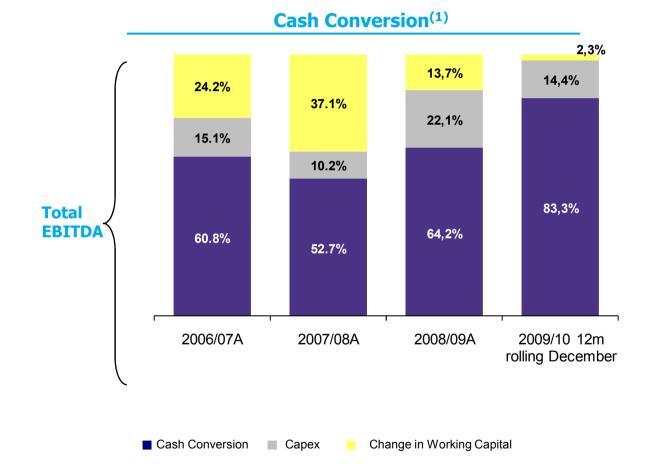
10.5

(7.2)

11.2

# CASH GENERATIVE BUSINESS MODEL

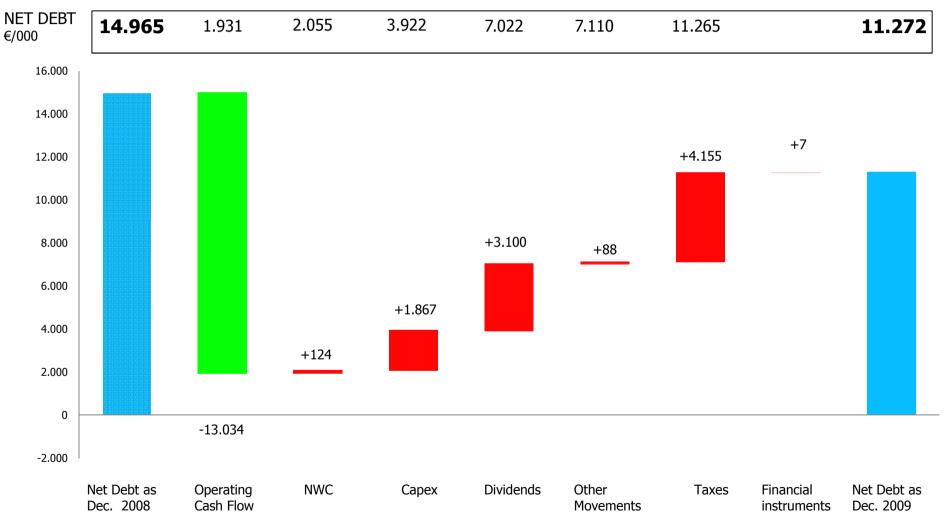




- The Company has high conversion of EBITDA into operating cash flow :
  - Limited Capex requirement
  - Efficient working capital management
- High performance in Dec 09 due also to limited investment (approx. 1 mln euro in 9 months) and careful management of NWC. *See next slide*

<sup>(1)</sup> Cash conversion is defined as EBITDA – Capex (including leasing) – Change in Working Capital/EBITDA. Working Capital defined as Inventories + Accounts receivables – Accounts payable

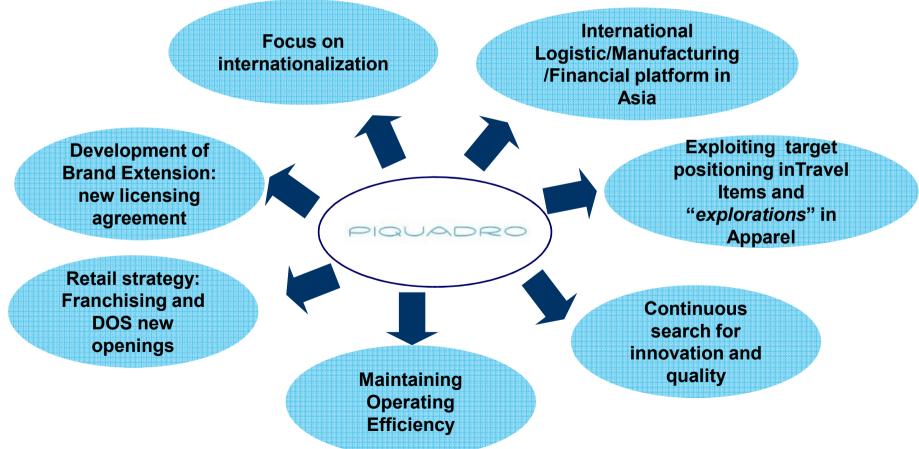
# CASH GENERATIVE BUSINESS MODEL: 12 MONTHS ROLLING AS OF DEC. 31, 2009





### THE PATH AHEAD

Focus on aspirational content and brand awareness: profitability and cash generation



# FOCUS ON INTERNATIONALIZATION





- New franchised stores in Italy and Europe as a way to reinforce and rationalise distribution
- Expansion of presence in international markets adapting collection to local customers
- Focus on "high potential markets" (mainly Far East's one) especially in retail but very careful in investing money





CHINA - BEIJING JIMBAO PLACE

HONG KONG – TIME SQUARE

### APPAREL PROJECT



Introducing some "contamination" of Piquadro values with more marketable apparel values



Exploration in new business areas which could drive new growth to core business



Marketing campaign driving Piquadro Brand Awareness as Lifestyle Brand



Limited investment by applying the same Piquadro business model (Far East manufacturing) New agreement with Studio Osti to create a new line of high-tech urban apparel

### CONTINUOUSLY TRANSLATING AND CREATING, SUSTAINABLE CASH GENERATION



### PIQUADRO

Top line growth/stability in relation to the market conditions

Maintaining high profitability more than average Industry

**Efficient working capital management** 

Low capital intensive business model

**HIGH CASH FLOW GENERATION**